Journal of Nephropathology



An ethno-medicinal study of medicinal plants used for the treatment of diabetes

Babak Baharvand-Ahmadi¹, Mahmoud Bahmani², Pegah Tajeddini³, Nasrollah Naghdi⁴, Mahmoud Rafieian-Kopaei^{3*}

DOI: 10.15171/jnp.2016.08

ARTICLE INFO

Article type: Original Article

Article history:
Received: 28 August 2015
Accepted: 2 October 2015
Published online: 16 December 2015
DOI: 10.15171/jnp.2016.08

Keywords: Medicinal plants Diabetes mellitus Hypertension

ABSTRACT

Background: Diabetes is the greatest public health problem and is considered as the silent epidemic of the 21st century. In Iran, there are approximately 1.5 million diabetic patients. Before the discovery of insulin, medicinal plants were widely used for the treatment of diabetes in Iran.

Objectives: This study aimed to determine the indigenous plants used for the treatment of diabetes in Shiraz, southwest of Iran.

Materials and Methods: Semi-structured direct interviews were conducted with 25 herbalists to identify medicinal plants used to treat diabetes. Questionnaires were included herbalist personal information, plant local name, growth season, plant parts used, preparation methods, and traditional therapies.

Results: The interview data indicated that, 24 medicinal plants from 19 families are used for the treatment of diabetes in Shiraz. The families with most antidiabetic species were Compositae (13%), Rosaceae (13%) and Cucurbitaceae (8%). The most frequently used plant parts were fruits (38%) and the most common preparation method was decoction (62%). For 45% of reported plants, pharmaceutical studies approved antidiabetic effects in animal or humane model of diabetes. Results of this study showed that the plants recommended by Shirazian herbalists have potential antidiabetic effects.

Conclusions: It is suggested that the ingredients of indigenous plants be studied to determine therapeutic effects and mechanism of action. If they were safe and effective, they can be refined and processed to produce natural drugs.

Implication for health policy/practice/research/medical education:

Diabetes is considered as the silent epidemic problem of the 21st century. The use of medicinal plants is particularly valuable in treatment of cardiovascular and metabolic disorders especially for diabetes. This is a good ethno-botanical study in which the authors present valuable medicinal plants effective on diabetes in Shiraz, south of Iran.

Please cite this paper as: Baharvand-Ahmadi B, Bahmani M, Tajeddini P, Naghdi N, Rafieian-Kopaei M. An ethno-medicinal study of medicinal plants used for the treatment of diabetes. J Nephropathol. 2016;5(1):44-50. DOI: 10.15171/jnp.2016.08

1. Background

Diabetes is the greatest public health problem which is considered as the silent epidemic of the 21st century (1). Diabetes is a chronic disease that gradually affects many different organs of the body. The disease progresses gradually and its symptoms occur several

years after the onset of disease. During this period, serious and irreversible complications arise (2).

Diabetes is a treatable disease, however, when it is not under control, the risk of some other diseases, especially cardiovascular disorders will increase. It happens because most of patients with diabetes also

¹Madani Heart Hospital, Lorestan University of Medical Sciences, Khorramabad, Iran

²Food and Beverages Safety Research Center, Urmia University of Medical Sciences, Urmia, Iran

³Medical Plants Research Center, Shahrekord University of Medical Sciences, Shahrekord, Iran

⁴Clinical Microbiology Research Center, Ilam University of Medical Sciences, Ilam, Iran

^{*}Corresponding author: Prof. Mahmoud Rafieian-Kopaei, Medical Plants Research Center, Shahrekord University of Medical sciences, Shahrekord, Iran; Email: rafieian@gmail.com

have other conditions such as hypertension, hyperlipidemia, obesity and lower physical activities which greatly contribute to the pathogenesis of cardiovascular diseases. In this regard, it is estimated that in patients with both diabetes and hypertension, the risk of cardiovascular diseases doubles. Diabetic patients often have hyperlipidemia that is mostly associated with premature coronary heart disease. Insulin resistance is also increased in hyperlipidemia. In addition, obesity is associated with insulin resistance and is an important risk factor for heart diseases. More importantly, physical inactivity is another risk factor cardiovascular disease and insulin resistance. Exercising and losing weight have been proved to reduce blood pressure, prevent type 2 diabetes, and reduce the risk of cardiovascular diseases (3). Diabetes type 2 is the most common form of diabetes accounts for about 90%-95% of all diabetes cases. The prevalence of type 2 diabetes has increased dramatically in recent decades worldwide. Type 2 diabetes is a silent disease and many patients are unaware of their situation. As the disease progresses and its complications such as kidney and eye damages appear they become aware of their condition (4-7).

Increased public information about the symptoms, risk factors, prevention strategies and treatment of the disease have been associated with increased level of public health, reducing morbidity and mortality, and improving quality of life for persons (8,9). In Iran, the number of people with diabetes is estimated to be 1.5 million (10). The World Health Organization (WHO) has estimated that the total numbers of patients with diabetes in the world will rise from 135 million in 1995 to 300 million in 2025 (11). Chronic nature of the disease and its complications lead to financial burden and reduction of the quality of life in patients and their family (12).

Despite the incurable nature of metastatic cancer, it is believed that a majority of patients can gain adequate control of the disease through self-care activities. Before the discovery of insulin in 1921, diabetes controlling was referred to the prevention of early death from the disease. Todays, diabetes controlling is not only to keep blood glucose, lipid and pressure levels within a normal range, but also to prevent related complication and improve patient satisfaction and quality of life (13,14).

People interested in herbal medicines, believe that the use of herbal medicines dates back to the period when there were no modern medicine and no information about the cellular and molecular function of body (15). Although medicinal plants have a long history of use in the treatment of diseases however, their acceptance and application in modern medicine need time (16). However, this alternative medicine is still attractive for people (17-19). Many common herbs and spices are claimed to have blood glucose lowering effects that make them useful for the treatment of type 2 diabetes. A large number of pharmacological researches on the antidiabetic effects of medicinal plants resulted in an increase in the number of people who use these natural compounds to control their disease (20,21). Before the discovery of insulin and other blood glucose lowering agents, traditional herbal remedies were used to treat diabetes and related complications. To date, more than 1200 medicinal plants have been shown to possess antidiabetic activities (22,23).

2. Objectives

A wide variety of medicinal plants are used in Shiraz to treat various diseases. This study aimed to determine the native medicinal plants recommended by Shirazian herbalists for the treatment of diabetes.

3. Materials and Methods

Shiraz is one of the largest cities in Iran and is the capital of Fars province. In 2009, the total population of the city was 1460665. Shiraz has a moderate climate and lies in the Zagros mountain range at an altitude of 1468 m. Shiraz city has some famous mountains known as Kuh-e Sabz-Pushan, Kuh-e Bamu, Kuh-e Chel-Magham and Kuh-e Drak. City of Shiraz, with a length of 40 km and a width of 15 to 30 km has a total area of 1268 square kilometers. Shiraz is geographically located in the southwest of Iran and in the central of Fars province. The coldest month of the year is January, with an average temperature of 5°C and the warmest month is July with an average temperature of 30°C. The average annual temperature is about 18°C and the average annual rainfall is 3378 mm.

3.1. The methodology of ethno-medicinal data collection

The ethno-medicinal data were collected through direct interview with herbalists and customers between July to September 2015. Herbalists were interviewed in their herbal stores using semi-structured questionnaire and their traditional ethno-medicinal knowledge were recorded. Questionnaires were included herbalist personal information, plant local name, plant growth season, the plant parts used, preparation methods, and traditional therapies. Questionnaires data were transferred to Microsoft Excel.

3.2. Ethical issues

1) The research followed the tenets of the Decla-

ration of Helsinki; 2) This project was approved by ethics committee of Medical plants Research Center, Shahrekord University of Medical Sciences, Shahrekord, Iran.

3.3. Statistical analysis

The collected data were processed using Microsoft Excel 2007.

4. Results

The interview data indicate that 24 species of medicinal plants belonging to 19 families are used for the treatment of diabetes in Shiraz. The families with most antidiabetic species were Compositae (13%), Rosaceae (13%) and Cucurbitaceae (8%). The most frequently used plant parts were fruits (38%) and the most commonly prescribed form was decoction (62%). Ethno- medicinal information of plants used for the treatment of diabetes in Shiraz are shown in Table 1.

The number of mentioned anti-diabetic effects for each plant is shown in Table 2. According to the Table 2, species with the highest frequency of mentions in the interview were Juglans regia L, Trigonella monspeliaca L., Urtica dioica and Amygdalus scoparia Spach.

The percentage of botanical family used, the used parts and preparation method are shown in Figures 1-3.

5. Discussion

Diabetes is the seventh leading cause of death, affecting more than 100 million people each year (5). It has been estimated that the total numbers of patients with diabetes in the world will rise from 150 million in 2003 to 300 million in 2025 (6). The use of medicinal plants is the main component of alternative and complementary medicine (7,8).

A wide variety of medicinal plants are used to treat diabetes in different parts of Iran. In Sistan and Baluchestan province, Nigella (Nigella sativa L.) is used to treat diabetes (24). Shaghayegh lubtiz (Glaucium oxylobum Boiss & Buhse), shaghayegh goldorosht (Glaucium grandiflorum Boiss & Huet.), and shengasbi (Scorzonera cana (CA Mey) O. Hoffm.) are used to cure diabetes in the Cheshme-Anjir region of Fars province (25). Teucrium polium and Solanum nigrum are traditionally consumed in Kazerun, Fars province to

Table 1. Scientific name, common name, family name, plant parts used, method of application and therapeutic effects of collected plants

Scientific name	Family	Persian names	Usable Part of plant	How to use	Traditional use in Shiraz
Juglans regia L	Juglandaceae	Gerdoo	Leaves	Oral	Diabetes
Cinnamomum verum	Lauraceae	Darchin	Bark	Leaves	Diabetes
Ficus johannis Boiss.	Moraceae	Anjir-Vahshi-Daraki	Leaves	Oral	Diabetes
Lamium amplexicaule L.	Lamiaceae	Gazaneh Say	Aerial parts	Leaves	Diabetes
Trigonella monpeliaca L.	Papilionaceae	Shanbalileh	Aerial parts	Decoction	Diabetes
Phaseolus vulgaris L	Leguminosae	Loobia	Aerial parts	Leaves	Diabetes
Arctium lappa	Compositae	Baba-adam	Aerial parts	Leaves	Diabetes
Urtica dioica L	Urticaceae	Gazaneh	Aerial parts	Leaves	Diabetes
Olea europaea	Oleaceae	Zeitoon	Leaves	Oral	Diabetes
Amygdalus scoparia Spach.	Rosaceae	Badam-Koohi-Arzhan	Leaves	Leaves	Diabetes
Salvia officinalis	Labiatae	Maryam-Goli	Aerial parts	Leaves	Diabetes
Anethum graveolens dhi	Apiaceae	Shevid	Leaves	Decoction	Diabetes
Achillea millefolium L.	Compositae	Boomadaran-Sefid	Aerial parts	Decoction	Diabetes
Cotoneaster persica Pojark.	Rosaceae	Shirkhesht	Aerial parts	Decoction	Diabetes
Ixillirion tataricum (Pall.) Roem et Schult.	Amaryllidaceae	Khiarak	Leaves	Decoction	Diabetes
Securigera securidaca	Fabaceae	Adas-almolk	Leaves and fruits	Decoction	Diabetes
Citrullus colocynthis	Cucurbitaceae	Hendavaneh-Aboojahl	Fruit	Fresh fruit Decoction	Diabetes
Allium sativum	Alliaceae	Sir	Balb	Oral	Diabetes
Lagenaria vulgaris	Cucurbitaceae	Kedoo	Fruit	Oral	Diabetes
Curcuma longa	Zingiberaceae	Zardchooveh	Bark	Leaves	Diabetes
Gundelia tournefortii	Compositae	Kangar	Leaves	Oral	Diabetes
Zataria multiflora	Lamiceae	Avishan-Shirazi	Leaves	Decoction	Diabetes
Berberis vulgaris	Berberidaceae	Zereshk	Fruit	Decoction	Diabetes
Mespilus germanica	Rosaceae	Azgil	Fruit	Decoction	Diabetes

Table 2. The number of mentions of antidiabetic effects

Scientific name	The No. of herbalists mentioned the plant	The total No. of herbalists	Frequency of citation (FC) %
Juglans regia L	14	27	51.85
Cinnamomum verum	10	27	37.03
Ficus johannis Boiss.	3	27	11.11
Lamium amplexicaule L.	5	27	18.51
Trigonella monpeliaca L.	19	27	70.37
Phaseolus vulgaris L	2	27	7.40
Arctium lappa	2	27	7.40
Urtica dioica L	1	27	40.74
Olea europaea	7	27	25.92
Amygdalus scoparia Spach.	13	27	48.14
Salvia officinalis	4	27	14.81
Anethum graveolens dhi	9	27	33.33
Achillea millefolium L.	4	27	14.81
Cotoneaster persica Pojark.	4	27	14.81
Ixillirion tataricum (Pall.) Roem et Schult.	4	27	14.81
Securigera securidaca	5	27	18.51
Citrullus colocynthis	10	27	37.03
Allium sativum	10	27	37.03
Lagenaria vulgaris	5	27	18.51
Curcuma longa	4	27	14.81
Gundelia tournefortii	5	27	33.33
Zataria multiflora	4	27	14.81
Berberis vulgaris	5	27	18.51
Mespilus germanica	5	27	18.51

manage, control, and treat diabetes (26). Bitter melon (Citrullus colocynthis), coriander (Coriandrum sativum), Barley (Hordeum vulgare L.) and esfand (Peganum harmala) were reported to be used for the treatment of diabetes in Kerman province (27). In city of Mobarakeh, Isfahan province, walnut (Juglans regia L), barley (Hordeum vulgare L.), pumpkin (Cucurbita pepo), coriander (Coriandrum sativum L.) and spearmint (Mentha spicata L) are used for this purpose (28). Lorestan people believe that barberry (Berberis integerrima), wild pistachio (Pistacia atlantica) and summer onions (Nectaroscordum tripedale) have antidiabetic effects (29). Capparis spinosa L., Citrullus colocynthis L., Prosopis farcta are used in Ilam Province to treat diabetes (30). An ethno-medicinal study in Urmia province showed that, Achillea millefolium L., Alyssum desertorum Stapf., Arctium lappa L., Avena sativa L., Berberis integerrima Bunge., Cerasus microcarpa, Cinnamomum verum, Citrullus colocynthis, Coronilla varia L., Crataegus aronia (L.) Bosc ex Dc., Crataegus oxyacantha L., Equisetum arvense L., Juglans regia, L. album L., Nasturtium officinalis (L.) R. Br., Nepeta bracteata Benth., Nepeta meyeri Benth., Papaver rhoeas L., Polygonum aviculare L., Rhus coriaria L., Rosa foetida Hermam., Rumex sculantus L., Salvia nemorosa L., Sanguisorba minor Scop., Sophora alopecuroides, Teucrium orientale L., T. polium L., Trifolium pratense L., Trifolium purpureum Loisel., and Urtica dioica L. are commonly

recommended by herbalists to treat diabetes (31). This study reviewed the native medicinal plants recommended by Shirazian herbalists for the treatment of diabetes. The results showed that, a total number of 24 plants are traditionally used to treat diabetes in Shiraz. These plants include, Juglans regia L, Cinnamomum verum, Ficus johannis Boiss, Lamium amplexicaule L., Trigonella monspeliaca L., Phaseolus vulgaris L., Arctium lappa, Urtica dioica L., Olea europaea, Amygdalus scoparia Spach., Salvia officinalis., Anethum graveolens dhi, Achillea millefolium L., Cotoneaster persica pojark., Ixillirion tataricum (Pall.) Roem et Schult., Securigera securidaca., Citrullus colocynthis., Allium sativum., Lagenaria vulgaris., Curcuma longa., Gundelia tournefortii., Zataria multiflora., Berberis vulgaris, and Mespilus germanica. Thirtythree percent of recommended medicinal plants in this study were also mentioned by Urmia herbalists. The antidiabetic effects of some of these plant species have been investigated in animal and humane models of diabetes. Species with considerable antidiabetic effects are J. regia, Cinnamomum verum, Arctium lappa, Olea europaea, Amygdalus scoparia, Anethum graveolen, Securigera securidaca, Citrullus colocynthis, Allium sativum and Zataria multiflora (32-35). The antidiabetic effects of 44% of recommended medicinal plants in this study have been demonstrated in experimental studies. Interestingly, most of these plants have therapeutic

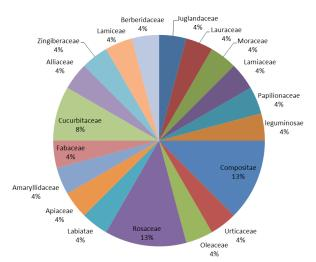


Figure 1. The percentage of botanical family used for the treatment of diabetes in Shiraz

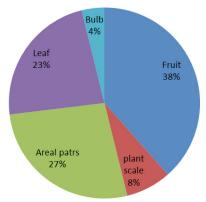


Figure 2. The percentage of plant parts used for the treatment of diabetes in Shiraz.

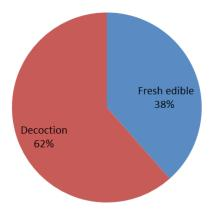


Figure 3. The percentage of applied form of plant for the treatment of diabetes in Shiraz.

effects on diabetic associated diseases, too. More studies are needed to assess the antidiabetic effects of the recommended plants by Shirazian herbalists. Their effective compounds and mechanism of action are also suggested to be determined. In the case

of effectiveness, these plants can be processed and refined to produce drugs

The mechanisms by which these plants lower blood glucose are not clear. Although, it has been shown that various herbal components such as phenolics, tannins, saponins and alkaloids have antidiabetic properties, flavonoids and phenolic components are characterized as the main blood glucose lowering components (32-35). If we accept this hypothesis, thus, other medicinal plants with phenolic and antioxidant compounds may possess anti diabetic property. Furthermore, considering the importance of these plants in reducing blood glucose, more investigations are recommended to scientifically confirm the effects of these plants. Following the confirmation of the effects, more researches are also needed to analyze the effective compounds and to introduce new hypoglycemic drugs.

6. Conclusions

This study introduced important plants species which were recommended by local herbalist of Shiraz for the treatment of diabetes. A total number of 24 plants are recommended for the treatment of diabetes. For 45% of reported plants, pharmaceutical studies approved antidiabetic effects in animal or humane model of diabetes. The most frequently used part was fruits and the most commonly used preparation methods was decoction.

Acknowledgments

Authors thank to all peoples who helped us in this study.

Authors' contribution

All the authors wrote the first draft of the manuscript equally. MRK revised and edited the final draft.

Conflicts of interest

The authors declared no competing interests.

Funding/Support

The authors disclosed receipt of the following financial support for the research, authorship, and/or publication of this article: This article was prepared by support of Research Deputy of Shahrekord University of Medical Sciences (Grant# 8437996).

References

- Larijani B, Forozandeh F. Diabetes foot disorders. Iranian J Diabetes Lipid. 2003;2(2):93-103.
- Powers A. Diabetes Mellitus. In: Braunwold E, Fauci AS, Kasper DL, Hauser SL, Long DL, Jameson JL.

- Harrisons' Principles of Internal Medicine. 15th ed. McGraw-Hill; 2007:2109-38.
- Laligani B, Abolhasani F, Mohajeri Tehrani MR, Tabatabaei O. Prevalence of diabetes mellitus in Iran in 2000. Iranian J Diabetes lipid Disor. 2005; 4(3):75-83.
- Ghaed F, Rafician-Kopaei M, Nematbakhsh M, Baradaran A, Nasri H. Ameliorative effects of metformin on renal histologic and biochemical alterations of gentamicin-induced renal toxicity in Wistar rats. J Res Med Sci. 2012;17(7):621-5.
- Baharvand-Ahmadi B, Bahmani M, Naghdi N, Saki K, Baharvand-Ahmadi S, Rafieian-Kopaei M. Review on phytochemistry, therapeutic and pharmacological effects of myrtus (Myrtus communis). Der Pharmacia Lettre. 2015;7(11):160-5.
- 6. Baharvand-Ahmadi B, Bahmani M, Zargaran A, Eftekhari Z, Saki K, Baharvand-Ahmadi S and Rafieian-Kopaei M. Ruta graveolens plant: a plant with a range of high therapeutic effect called cardiac plant. Der Pharmacia Lettre. 2015;7(11):172-3.
- Baharvand-Ahmadi B, Bahmani M, Naghdi N, Saki K, Baharvand-Ahmadi5 S and Rafieian-Kopaei M. Medicinal plants used to treat infectious and noninfectious diseases of skin and skin appendages in city of Urmia, northwest Iran. Der Pharmacia Lettre. 2015;7(11):189-96.
- 8. Yun LS, Hassan Y, Norizan AA, Awaisu A, Ghazali R. Acomparison of knowledge of diabetes mellitus between patients with diabetes healthy adults: a survey from north Malaysia. Patient Educ Couns. 2007;69(1-3):47-54.
- 9. Wee HL, Ho HK, Li SC. Public awareness of Diabetes mellitus in Singapore. Singapore Med J. 2002;43(3):128-34.
- 10. Larijani F, Zahedi F, Aghakhani S. Epidemiology of diabetes mellitus in Iran. Iranian J Diabetes Metab. 2001;1(1):1-8.
- 11. Diabetes Prevention Program Research Group. Reduction in the incidence of type 2 diabetes with lifestyle intervention or metformin. New Engl J Med. 2002;346:393-403.
- 12. Bahmani M, Sarrafchi A, Shirzad H, Rafieian-Kopaei M. Autism: pathophysiology and promising herbal remedies. Curr Pharm Des. 2015;22(3):277–85.
- Sarrafzadegan N, Khosravi-Boroujeni H, Esmaillzadeh A, Sadeghi M, Rafieian-Kopaei, M., Asgary S. The association between hypertriglyceridemic waist phenotype, menopause, and cardiovascular risk factors. Arch Iran Med. 2013;16(3):161-6.
- 14. Sarrafchi A, Bahmani M, Shirzad H, Rafieian-Kopaei M. Oxidative stress and Parkinson's disease:

- New hopes in treatment with herbal antioxidants. Curr Pharm Des. 2015;22(2):238-46.
- 15. Bahmani M, Banihabib E, Rafieian-Kopaei M, Gholami-Ahangaran M. Comparison of disinfection activities of nicotine with copper sulphate in water containing Limnatis nilotica. Kafkas Univ Vet Fak Derg. 2015;21(1):9-11.
- Asadi-Samani M, Bahmani M, Rafieian-Kopaei M. The chemical composition, botanical characteristic and biological activities of Borago officinalis: a review. Asian Pac J Trop Med. 2014;7(Suppl 1):22-8.
- 17. Bahmani M, Zargaran A, Rafieian-Kopaei M, Saki M. Ethnobotanical study of medicinal plants used in the management of diabetes mellitus in the Urmia, Northwest Iran. Asian Pac J Trop Med. 2014;7(Suppl 1):348-54.
- Delfan B, Bahmani M, Hassanzadazar H, Saki K, Rafieian-Kopaei M. Identification of medicinal plants affecting on headaches and migraines in Lorestan Province, West of Iran. Asian Pac J Trop Med. 2014;7(Suppl 1):376-9.
- 19. Bahmani M, Rafieian-Kopaei M, Hassanzadazar H, Saki K, Karamati SA, Delfan B. A review on most important herbal and synthetic antihelmintic drugs. Asian Pac J Trop Med. 2014;7(Suppl 1):29-33.
- Saki K, Bahmani M, Rafieian-Kopaei M. The effect of most important medicinal plants on two important psychiatric disorders (anxiety and depression)-a review. Asian Pac J Trop Med. 2014; 7(Suppl 1):34-42.
- 21. Bahmani M, Shirzad HA, Majlesi M, Shahinfard N, Rafieian-Kopaei M. A review study on analgesic applications of Iranian medicinal plants. Asian Pac J Trop Med. 2014;7(Suppl 1):43-53.
- 22. Asadbeigi M, Mohammadi T, Rafieian-Kopaei M, Saki K, Bahmani M, Delfan B. Traditional effects of medicinal plants in the treatment of respiratory diseases and disorders: an ethnobotanical study in the Urmia. Asian Pac J Trop Med. 2014;7(Suppl 1): S364-8.
- 23. Karamati SA, Hassanzadazar H, Bahmani M, Rafieian-Kopaei M. Herbal and chemical drugs effective on malaria. Asian Pac J Trop Dis. 2014;4(Suppl 2):599-601.
- 24. Pirbalouti AG, Aghaee K, Kashi A, Malekpoor F. Chemical composition of the essential oil of wild and cultivated plant populations of Kelussia odoratissima Mozaff. J Med Plants Res. 2012;6(3): 449-54.
- 25. Khosravi-Boroujeni H, Mohammadifard N, Sarrafzadegan N, Sajjadi F, Maghroun M, Khosravi A, et al. Potato consumption and cardiovascular disease risk factors among Iranian population. Int J Food Sci Nutr. 2012;63(8):913-20.
- 26. Ahmadvand H. Amelioration of altered antioxidant

- enzyme activity by Satureja khuzistanica essential oil in alloxan-induced diabetic rats. Chin J Nat Med. 2014;12(9):672-6.
- Ahmadvand H, Khosrowbeygi A, Ghasemi M. Inhibitory effect of Allium ascalonicom hydroalcoholic extract on low-density lipoprotein (LDL) oxidation induced by CuSO4 in vitro. J Medic Plants Res. 2011;5(6):1012-7.
- 28. Tavafi M, Ahmadvand H. Effect of rosmarinic acid on inhibition of gentamicin induced nephrotoxicity in Rats. Tissue Cell. 2011;43(6):392-7.
- 29. Ahmad I, Tripathi J, Sharma M, Karchulli M, Umer L. Nigella sativa—a medicinal herb with immense therapeutic potential (a systematic review). Int J Biol Pharm Res. 2014;5(9):755-62.
- 30. Madihi Y, Merrikhi A, Baradaran A, Ghobadi S, Shahinfard N, Ansari R, et al. Bioactive components and the effect of hydroalcoholic extract of Vaccinium myrtillus on postprandial atherosclerosis risk factors in rabbits. Pak J Med Sci. 2013;29(1

- SUPPL):384-9.
- Gilani AU, Jabeen Q, Khan MA. A review of medicinal uses and pharmacological activities of Nigella sativa. Pak J Biol Sci. 2004;7(4):441-51.
- 32. Nabavizadeh SH, Nabavi M. The effect of herbal drugs on neonatal Jaundice. Iranian J Pharmac Res. 2004;109:3(2):39-40.
- 33. Allen RW, Schwartzman E, Baker WL, Coleman CI, Phung OJ. Cinnamon use in type 2 diabetes: an updated systematic review and meta-analysis. Ann Fam Med. 2013;11(5):452-9.
- 34. Xu Z, Ju J, Wang K, Gu C, Feng Y. Evaluation of hypoglycemic activity of total lignans from Fructus Arctiiin the spontaneously diabetic Goto-Kakizaki rats. J Ethnopharmacol. 2014;151(1):548-55.
- 35. Wainstein J, Ganz T, Boaz M, Bar Dayan Y, Dolev E, Kerem Z, et al. Olive leaf extract as a hypoglycemic agent in both human diabetic subjects and in rats. J Med Food. 2012;15 (7):605-10.

Copyright © 2016 The Author(s); Published by Society of Diabetic Nephropathy Prevention. This is an open-access article distributed under the terms of the Creative Commons Attribution License (http://creativecommons.org/licenses/by/4.0), which permits unrestricted use, distribution, and reproduction in any medium, provided the original work is properly cited.